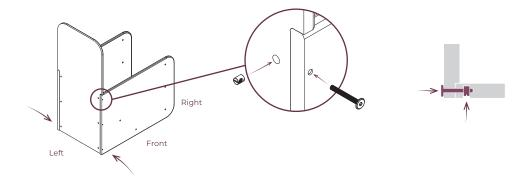


Assembly instructions:

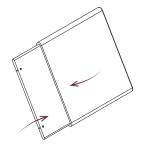
Tip base on its end.
Place sides with back
rest fastening holes
drawing a line to
the right.



Fix sides to base using x6 cross dowels & x6 45mm bolts.



Slide upholstered sleeve over the back rest.

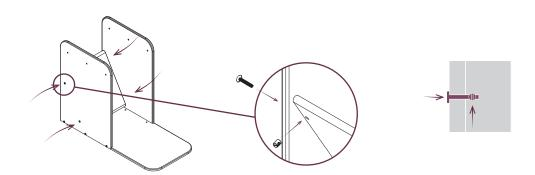






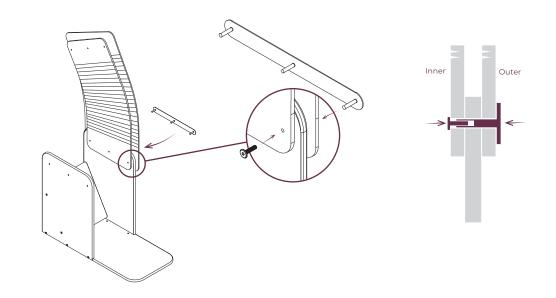


Position back in line with the fixing holes on the sides & fasten using x4 cross dowels & x4 45mm Bolts.



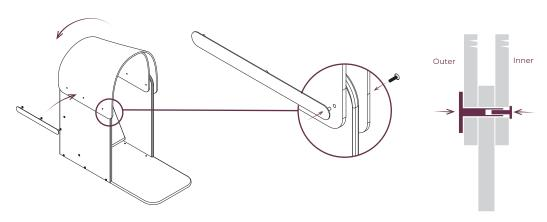
Position outer and inner roof either side of the wall with the grooves facing towards the middle.

Slide the fixing bar through the fixing holes & secure using x3 20mm bolts.



Fold the Inner and Outer roof over & position either side of the wall.

Slide the fixing bar through the fastening holes & secure using x3 20mm bolts.



mindfullspaces.com 2/2